Brisbane, Australia

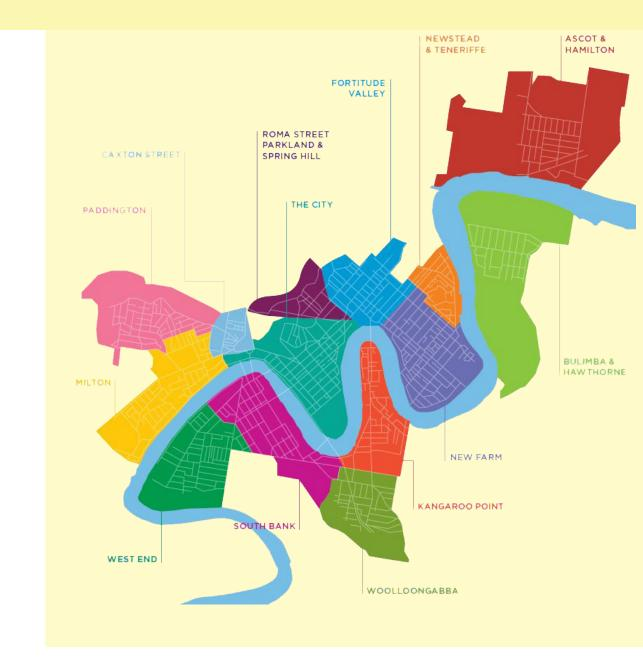
City Case Study Part 2 | Opportunity + Appeal







the population experts



Standard Metropolitan Statistical Area - Metro Area

Unemployment Rate

7.4% of Unemployment

Age of Population

7.6% is 30-34 years old

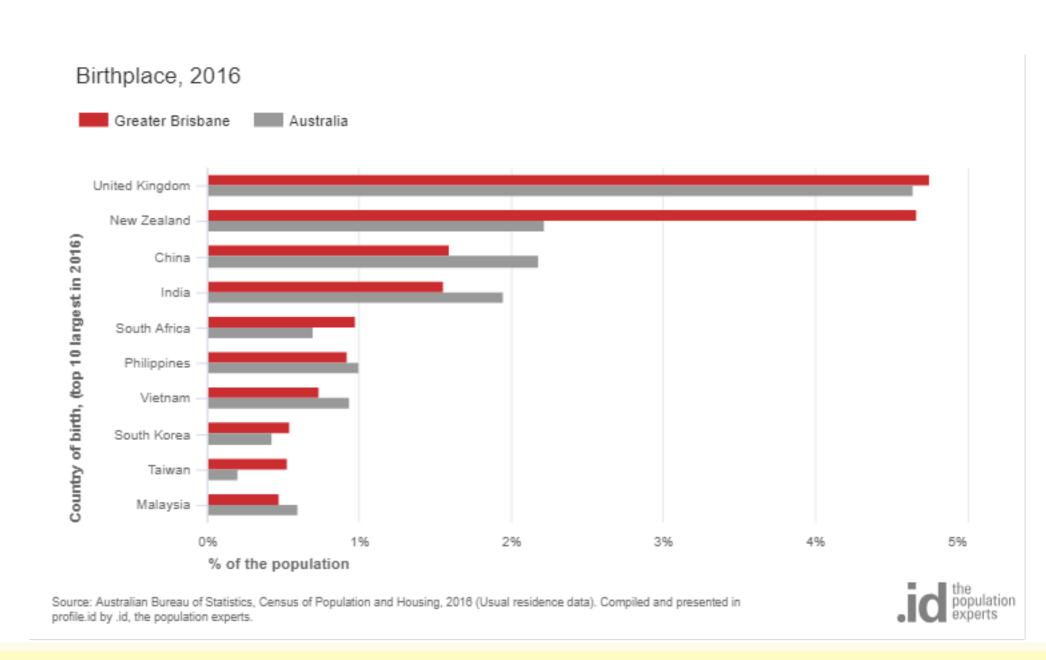
Immigration Population

Industry sector of employment, 2016 Greater Brisbane Australia Information Media and Telecommunications Financial and Insurance Services Rental, Hiring and Real Estate Services rofessional, Scientific and Technical Services Administrative and Support Services Public Administration and Safety Education and Training Health Care and Social Assistance Arts and Recreation Services Other Services

% of employed persons aged 15+

Source: Australian Bureau of Statistics, Census of Population and Housing, 2016 (Usual residence data). Compiled and presented in

Industries



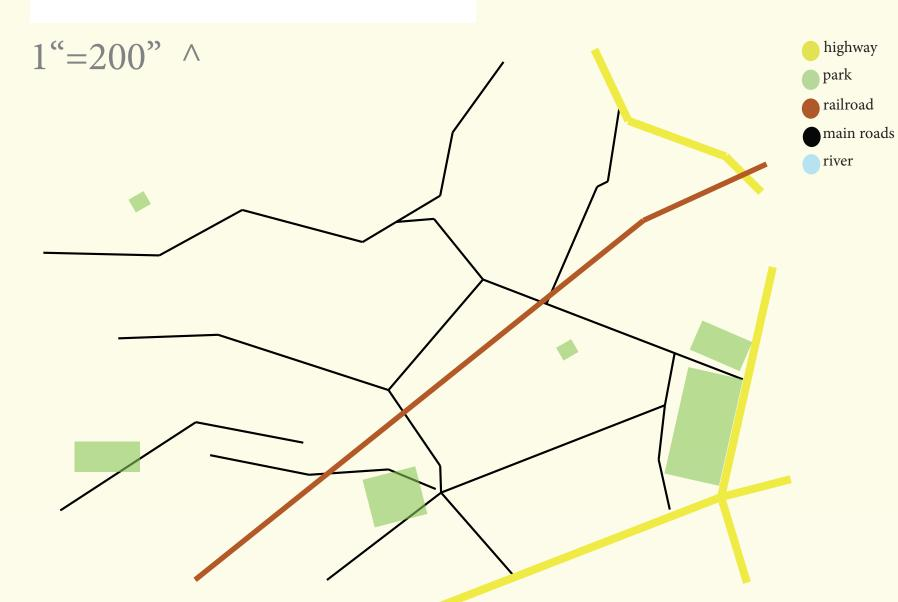
Neighborhoods

Paddington



Population: -11,916 (2017)

Workforce: 80% (2015)



Immigrant origins

Country of Birth (C 2016) Australia: 7,635 New Zealand: 327 United Kingdom: 564 Chinese Asia: 190 South Asia: 112 South-East Asia: 197

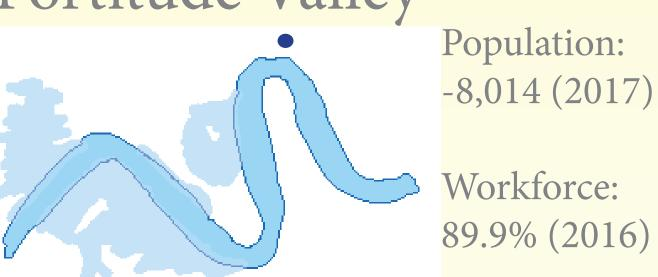
Other country: 1,097

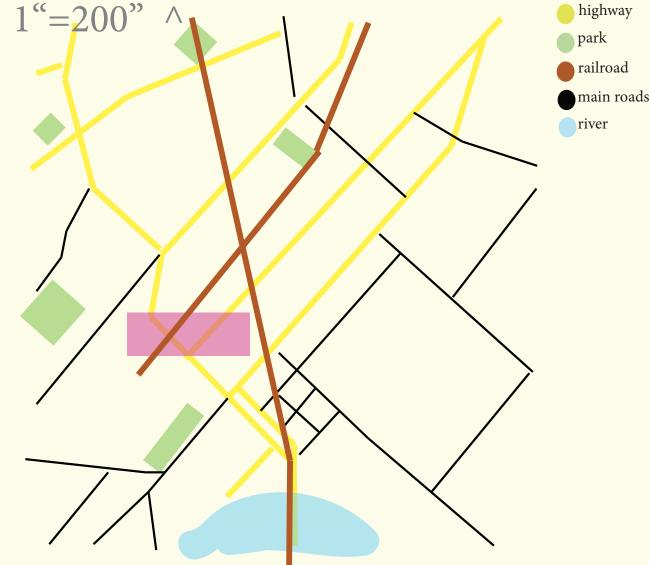
Pedestrian street

Home prices

Buy -\$1,150,000 (Price data last updated Oct 8th, 2018) 2 bedroom

Fortitude Valley





Immigrant origins

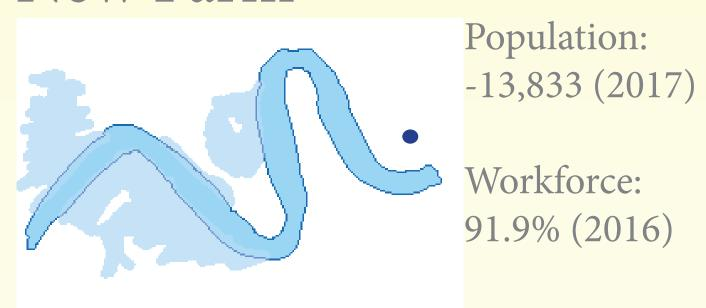
Country of Birth (C 2016) Australia: 3,334 New Zealand: 303 United Kingdom: 297 Chinese Asia: 260 South Asia: 361 South-East Asia: 97

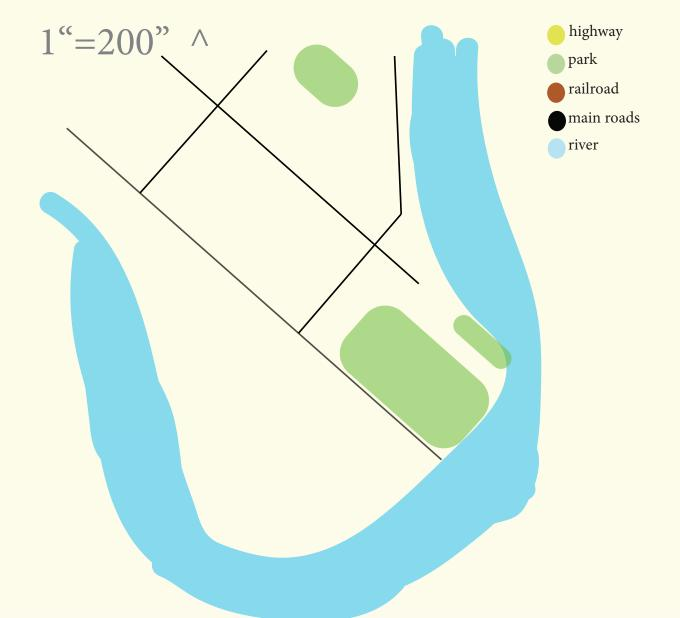
Other country: 1,263

Home prices

Buy -\$663,760 (Price data last updated Oct 8th, 2018) 2 bedroom

New Farm





Immigrant origins

Country of Birth (C 2016) Australia: 7,451 New Zealand: 409 United Kingdom: 596 Chinese Asia: 268 South Asia: 304

South-East Asia: 323

Other country: 1,504

Home prices

Buy -\$1,505,000 (Price data last updated Oct 8th, 2018) 2 bedroom

Jane Jacobs and other Elements



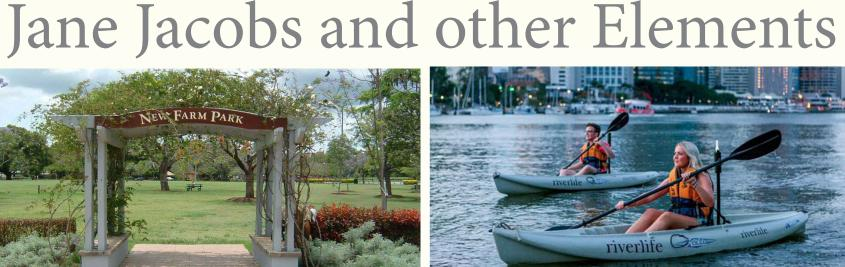
Specialized shops

Jane Jacobs and other Elements





Central parks



Day activity











